

# A NEW ERA FOR COROLLA

DISCOVER THE WORLD'S BEST-SELLING CAI

CORDLLA HYBRID TOURING SPORTS

2




## IT'S TIME TO CHOOSE HYBRID

YOU'LL LOVE THE SPIRITED DRIVE OF THE COROLLA

Toyota Hybrids are a pleasure to drive. They're incredibly smooth and very responsive – and when you're driving through the city, you'll enjoy the blissful silence of the all-electric mode. They also save fuel and reduce emissions, while still being as easy to drive as a conventional car. Because they're self-charging, you never have to plug them in. So it's no surprise that Toyota Hybrids have been chosen by over 12 million drivers around the world.

### 2.0 LITRE HYBRID A JOY TO DRIVE

Hybrid never felt so good. The new 2.0 litre Hybrid engine developed for the Corolla takes Hybrid to an exciting new level, delivering plenty of power and effortless acceleration for a spirited and dynamic drive that makes even the most everyday journey a joy.









### **EXPERT CORNERING** EMBRACE THE DRIVE

The TNGA platform gives the Corolla a low centre of gravity that reduces body roll, providing extra control when cornering. A highly rigid body helps to enhance ride comfort, while the rear double wishbone suspension absorbs shocks from bumps in the road more effectively, making the ride

### A MORE REWARDING DRIVING **EXPERIENCE** ENJOY A CAR THAT MAKES DRIVING FUN

At Toyota, we're committed to making ever better cars. That's why we have introduced Toyota New Global Architecture (TNGA) – a new platform that delivers excellent performance. This is the first Corolla to use TNGA, and the difference is clear from the moment you get behind the wheel, with excellent handling and stability making the drive even more rewarding.

Sit back and enjoy the journey.

## DESIGNED TO TURN HEADS

THE COROLLA IS STRIKING FROM ALL ANGLES

The first things you notice about the Corolla are its bold styling lines with an attractive low bonnet giving it a sleek profile. The Hatchback Excel grade can be even more eye-catching with a selection of Bi-tone paint options, which is further enhanced by sporty 18" alloy wheels.

### MULTI LED HEADLIGHTS SIMPLY BRILLIANT

THE VILLAGE

Both front and rear LED lights provide excellent visibility, while using very little energy. The LEDs are arranged in clusters which form elegant curving lines that suit the car's sleek design. The Automatic High Beam system instantly gives you the visibility you need without dazzling other drivers.









### AMBIENT LIGHTING SETTING THE MOOD

Nothing does more for a space than light, and the Corolla features ambient interior lighting throughout the cabin. The light is a cool shade of blue, giving the interior a stylish, sporty feel. It's a subtle touch – one of many that make this a car you'll love spending time in.



If you think the Corolla looks good on the outside, just wait until you get into the car. Our designers have chosen a combination of high quality materials that look stunning together – and also provide a pleasing variety of textures. An all-black look gives the interior a sporty feel that underlines the spacious and uncluttered design. Black leather sports seats with red accents\* complete the look perfectly.





### CHOOSE YOUR LOOK

At the centre of the instrument panel is a multi-information display\* with a colour screen that tells you everything you need to know. You can choose a speedometer with a traditional dial or a simple digital version.




## TECHNOLOGY FOR EVERY JOURNEY

Intuitive technology helps make every journey a pleasure. An 8" full-colour touchscreen gives you instant access to the Toyota Smart Connect+ multimedia system to make playing music and making calls even simpler. Now with smartphone integration including Apple CarPlay and Android Auto<sup>™</sup>. The optional 8-speaker JBL® premium sound system<sup>§</sup> makes listening to every track amazing.

\* Available in 3D on GR SPORT. § Optional on Excel 2.0 grade only. Apple CarPlay is a trademark of Apple Inc.

## MyT by Toyota ALWAYS CONNECTED

The MyT app allows you to access our range of connected services, making your life with Toyota easier and more enjoyable. Through the MyT app, you can link up and stay in contact with your Toyota, opening up a world of possibilities. Perhaps most useful of all, you'll always have to hand your service history and be able to set up service reminders based on your car's mileage straight from the app. In addition, you also have access to Hybrid Coaching which helps you optimize your EV driving and improve fuel efficiency, ensuring you can get the most from your hybrid.



For more information visit: https://www.toyota.co.uk/owners/servicingand-aftercare/my-toyota/myt-and-connected-services



# (!)

## STAY CONNECTED





### Find My Car

Hybrid Coaching

In addition, you also have

access to Hybrid Coaching

which helps you optimize your EV driving and improve fuel

efficiency, ensuring you can get

Find My Car tells you exactly where your car is – so you will always remember where you parked.



#### **Car Status**\* Knowing if your doors and windows are closed/locked.



### **Car Calendar** This will help you plot any

important dates, such as MOT, Insurance and Servicing reminders



#### Service And Maintenance

Perhaps most useful of all, you will always have to hand your vehicle's service history and be able to set up service reminders manually straight from the app.

Drive safer with better understanding

Keep in the know with our userfriendly explanation of what the various warning lights in your vehicle mean, as well as the level of urgency and the next possible steps you should take.

\* Only available with compatible smartphones. Not available on Icon.



### TOYOTA SKYVIEW® PANORAMIC ROOF REACH FOR THE STARS

An optional large panoramic roof\* lets light flood into the cabin, making it feel even more spacious. It slides open to let fresh air in, giving you a real sense of connection to the world around you, while a powered sunshade keeps wind noise out.



### SIT BACK AND RELAX EVERY JOURNEY PUTS YOU AT EASE

The cabin of the Corolla has been designed around your comfort. Sport seats upholstered in black leather with red accents<sup>§</sup> keep you comfortable on long journeys. The steering position has been designed to feel as natural as possible, helping to avoid fatigue. And steering-wheel mounted switches for driving, infotainment and audio controls let you make calls and control music without taking your hands off the wheel.

 \* Optional on Design and Excel Hatchback. Also optional on Design and Excel Touring Sports in 2.0 only.
 <sup>§</sup> Standard on Excel grade only.

### SPACE FOR ALL THE FAMILY DESIGNED AROUND YOUR LIFESTYLE


The Corolla Touring Sports gives you the space you need, where you need it. It makes the rear passengers just as comfortable as the people in the front, thanks to plenty of knee room. Whether you're taking a bicycle, golf bags or the whole family's luggage, the generous boot space is versatile enough to fit it in easily, thanks to an adjustable deck board, handy side pockets and easily folded seats. Excel grade has a power tailgate with kick sensor for convenient hands-free activation.

### ADAPTABLE STORAGE SMART AND PRACTICAL

The thoughtful design of the boot makes it easy to take everything with you.

**1.** The boot deck board is reversible, with carpet on one side and a resin finish on the other, so you don't have to worry about transporting garden plants, wet surf gear or your dog. If you need extra space, you can simply move it to a lower position.

2. Need even more room? Just pull a lever and one of the rear seats, or the whole row, automatically folds down without any fuss.











Pushing the limits for Better

### A LOOK THAT'S INSPIRED BY RACING SHARP AND DYNAMIC STYLE


Corolla GR SPORT, dynamic and ready to go: From the honeycombed grille with a lower bumper accent and piano-black surround to the bold rear diffuser. Eyecatching details like the striking alloy wheels and side sills with black inserts reinforce the athletic credentials of this striking Corolla.

Thanks to a truly incredible team, TOYOTA GAZOO Racing is continuing a tradition of Toyota victories stretching back to 1975. In 2018, we picked up the Manufacturers' Title at the World Rally Championship, before winning the gruelling 24 Hours of Le Mans two years in a row. The racetrack keeps inspiring the design of our cars, just like the Corolla GR SPORT – its sharp, dynamic style is destined to take your breath away.

### INNOVATIVE TOYOTA SAFETY SENSE RELAX AND ENJOY REAL PEACE OF MIND

Everything we do starts with your safety. For instance, the innovative Toyota Safety Sense package anticipates potential hazards and helps you respond more effectively. Also part of the comprehensive suite of safety features is Dynamic Radar Cruise Control with Road Sign Assist (RSA). This, together with Hybrid technology and its automatic transmission, delivers a smooth and hassle-free drive – perfect for the city. And with a range of intelligent driver aids including a reversing camera, Pre-Collision Systems, Road Sign Assist, Lane Trace Assist, Intelligent Parking Assist and Automatic High Beam, every journey will be as easy as it is enjoyable.





### TOYOTA SAFETY SENSE INTELLIGENT ASSISTANCE

### Pre-Collision System with Night-time Pedestrian Detection

Detects other vehicles and pedestrians in the road ahead in low light. When the possibility of a collision is detected the driver is alerted with audio and visual warnings, and brake assistance is activated. If the driver fails to brake in time the brakes automatically engage to prevent or mitigate a collision.

### Pre-Collision System with Cyclist Detection

Working in a similar way as above, it detects cyclists and other vehicles in the road ahead. When the possibility of a collision is detected the driver is alerted with audio and visual warnings, and brake assistance is activated. If the driver fails to brake in time the brakes automatically engage to prevent or mitigate a collision.

#### Lane Trace Assist

If the car begins to drift from the centre of the lane unintentionally, steering assist is applied to correct its course.

#### Automatic High Beam

Designed to optimise visibility during night driving for all road users. A camera detects the lights of oncoming vehicles and leading traffic whilst also monitoring the brightness of street lights. It switches automatically between high and low beam for safer night-time driving.

### Full-range Adaptive Cruise Control

Enables the car to maintain a constant speed without the use of the accelerator pedal. If necessary, it also reduces speed to preserve the distance between the car and the vehicle ahead, down to a complete stop.

### **Road Sign Assist**

Monitors the road signs ahead, displaying useful information such as the current speed limit in clear view on the colour multi-information display.

#### Acoustic Vehicle Alert System (AVAS)

Sound generated to alert pedestrians and other road users at speeds up to 12 mph.

### FIND YOUR COROLLA EXPLORE THE FULL RANGE



# MAIN FEATURES

#### — 16" alloy wheels

- Toyota Safety Sense 2 with Adaptive Cruise Control
- E-call
- Automatic LED headlights\*
- LED front fog lights
- Dual-zone automatic air conditioning
- Power-adjustable lumbar support on driver seat
- Heated driver and front passenger seats
- — Toyota Smart Connect+ multimedia system with DAB, Bluetooth<sup>®</sup> connectivity and smartphone integration including Apple CarPlay and Android Auto<sup>™</sup>
- Reversing camera
- 7" colour multi-information display

#### **Optional features**

- Essential Protection Pack
- Protection+ Pack
- Parking sensors
- Style Pack (Black, Red or Chrome)

\* Available on Hatchback and Touring Sports only.



11-77 + 1



200 m

30

Rue de Rivoli

• 11:34 AM 4.4

л

- Toyota Smart Connect+ with Go navigation system
- Enhanced multimedia functionality including voice recognition and 3D maps
- Front and rear parking sensors with Simple Intelligent Park Assist (SIPA) and Intelligent Clearance Sonar (ICS)
- Smart Entry

**Optional features** 

- Essential Protection Pack
- Protection+ Pack
- Style Pack (Black, Red or Chrome)





GRADES





100 120 140

160

200 <sup>-</sup> 220 -240 -

11:27

- 17" machined-face alloy wheels
- Black fabric with synthetic leather
- Automatic folding door mirrors
- Automatic wipers
- Automatic dimming rear-view mirror
- Privacy glass on rear windows
- Interior ambient lighting

#### **Optional features**

- Toyota Skyview<sup>®</sup> Panoramic roof<sup>§</sup>
- Essential Protection Pack
- Protection+ Pack
- Style Pack (Black, Red or Chrome)

\* Optional on Design and Excel Hatchback. Also optional on Design and Excel Touring Sports in 2.0 only.

### A SOPHISTICATED COMBINATION OF STYLE AND EQUIPMENT

# main features (additional to design grade) GRSPORT


20 90 mg

- 18" machined-face alloy wheels\*
- GR SPORT styling (exterior and interior)
- Head Up Display (HUD)
- Sport seat with partial leather
- 3D colour multi-information display

**Optional features** 

- Essential Protection Pack
- Bi-tone paint<sup>§</sup>

\* 1.8 Touring Sport comes with 17" alloy wheels. <sup>§</sup> Available on Hatchback only.







Model shown is Corolla TREK Special Edition.



Main features (additional to Design Grade)

- 18" black machined-face alloy wheels (5-double-spoke)
- Chrome window frame
- Black leather
- Satin chrome insert on dashboard



4

# MAIN FEATURES (ADDITIONAL TO DESIGN GRADE) EXCEL

- 18" machined-face alloy wheels\*
- Black leather sport seats with red accents
- Bi-LED headlights
- Power tailgate with kick sensor

#### **Optional features**

- Toyota Skyview<sup>®</sup> Panoramic roof<sup>§</sup>
- Bi-tone paint\*
- JBL<sup>®</sup> premium sound system<sup>o</sup>
- Essential Protection Pack
- Protection+ Pack
- Style Pack (Black, Red or Chrome)

 \* 1.8 Touring Sport comes with 17" alloy wheels.
 <sup>§</sup> Optional on Design and Excel Hatchback. Also optional on Design and Excel Touring Sports in 2.0 only.
 <sup>§</sup> Available on 2.0 Hybrid only.





Hatchback model shown with optional Bi-tone paint and 1.8 Touring Sport, with 17" alloy wheel.

STYLISH LOOKS CHOOSE YOUR COLOUR	040 Pure White	089 Platinum Pearl White <sup>§</sup>	1L0 Silver Metallic*	1K6 Ash Grey*	116 Sterling Silver*	1H5 Manhattan Grey	209 Eclipse Black*	3U5 Scarlet Flare	8U6 Denim Blue*	8X8 Obsidian Blue*
* Metallic paint.	• Exclus	ive to GR SPOR	T. ** Ex.	clusive to Excel	grade.					

Exclusive to Excel grade

BI-TONE OPTIONS<sup>55</sup> CHOOSE YOUR COLOUR



2QS Manhattan Grey\*/ Eclipse Black 2RD Sterling Silver<sup>§</sup>/ Eclipse Black 2RF Titan Bronze\*/ Eclipse Black\*\* 2RG Denim Blue\*/ Eclipse Black\*\* 2PU Platinum Pearl White<sup>§</sup>/ Eclipse Black



2SZ Scarlet Flare<sup>§</sup>/ Eclipse Black 2UQ Obsidian Blue\*/ Eclipse Black 2NR Pure White/ Eclipse Black⁰ 2RZ Ash Grey\*/ Eclipse Black⁰

### STRIKING WHEELS CHOOSE YOUR ALLOYS



**16" alloy wheels** Standard on Icon and Icon Tech Hatchback and Touring Sport



**17" machined-face alloy wheels** Standard on Design Hatchback and Touring Sport



**17" machined-face alloy wheels** Standard on Excel 1.8 Touring Sport



**17" machined-face alloy wheels** Standard on GR SPORT Touring Sport 1.8



**18" machined-face alloy wheels** Standard on GR SPORT Hatchback and Touring Sport 2.0



**17" machined-face alloy wheels** Standard on Excel 1.8 Touring Sport



**18" machined-face alloy wheels** Standard on TREK Special Edition

### **OPTIONS – ALLOY WHEELS**

Make your Corolla stand out from the crowd even more by enhancing its exterior look further using these sets of alloy wheels. Alloy wheel options are available for Hatchback and Touring Sports only.



**16" silver alloy wheels** Optional on Icon and Icon Tech grade



**17" gloss black alloy wheels** Optional on Design grade



**18" machined-face alloy wheels** Standard on Excel Hatchback and 2.0 Touring Sport



**17" silver alloy wheels** Optional on Design grade



**17" machined-face black alloy wheels** Optional on Design grade



18" machined-face black alloy wheels Optional on Excel grade

### STYLE MEETS COMFORT CHOOSE YOUR SEAT

Toyota Skyview<sup>®</sup> Panoramic roof is optional on Design and Excel Hatchback. Also optional on Design and Excel Touring Sports in 2.0 only.



Black quilted fabric, grey stitching Standard on Icon and Icon Tech Hatchback and Touring Sports



Black fabric with synthetic leather Standard on Design Hatchback and Touring Sports





Black fabric with partial leather seats Standard on GR SPORT Hatchback and Touring Sports





**Black leather** Standard on TREK SPECIAL EDITION





Black leather sport seat with red accents Standard on Excel Hatchback and Touring Sports



### THE FINAL TOUCHES CHOOSE YOUR ACCESSORIES

Genuine Toyota accessories are designed with the same care and attention to quality and detail as your new Corolla. They will help to give you the opportunity to add your own stylish, practical and innovative touch.

### OPTIONS – PROTECTION+ PACK

The Protection+ ('Plus') Pack provides you with a more comprehensive protection for your vehicle. This pack features all the accessory components of the Essential Protection Pack, PLUS a set of rubber floormats and aluminium scuff plates.

Applicable to all grades for both Hatchback and Touring Sports body type, not available for Corolla TREK and GR SPORT.



Rear bumper protection plate (black plastic)



Rubber floormats and aluminium scuff plates



Aluminium scuff plates



Boot liner and front and rear mudflaps

### OPTIONS – ESSENTIAL PROTECTION PACK

The Essential Protection Pack protects your vehicle against dayto-day mud, dirt, sand and scratches at the rear bumper area, whilst you enjoy the dynamic driving experience of your vehicle. This pack consists of a plastic bumper protection plate, boot liner and full mudflaps set.

Applicable to grades for Hatchback & Touring Sports body type\*.



**Boot liner** 



Rear bumper protection plate



\* Essential Protection Pack on GR Sport Hatchback & Trek graded do not come with mud-flaps due to incompatibilities. Essential Protection Pack is currently not available GR Sport Touring Sport.

### OPTIONS – STYLE PACK\*

The Style Pack adds a unique character to your Corolla and makes your car stand out from the crowd. The Style Pack consists of colour-matching front bumper trim, side door trim and rear boot door trim. It comes with three different colour variations (black, red and chrome) to suit your character.

Available on all grades for both Hatchback and Touring Sports body types.

Colour-matching red and black wing mirror covers are not part of the Style Pack, however they can be purchased separately.



Black front bumper trim and black lower door trim



Black front bumper trim and black lower door trim



COROLLA HYBRID

Black lower door trim and tailgate trim



\* Not applicable to Corolla TREK and Corolla GR SPORT.



Red lower door trim and tailgate trim



Black lower door trim and tailgate trim

### PARKING SENSORS

Parking sensors give you peace of mind when manoeuvring your vehicle in a tight parking space. The parking sensors are available as full front and rear, or rear only.

For Icon grade on Hatchback and Touring Sports body types only.



### ROOF ACCESSORIES

Including roof racks and crossbars, roof box and bike holders. Available on all grades for all body types.

### INDIVIDUAL ACCESSORIES



**Universal tablet holder with docking station** Available on all grades for all body types.



**European safety kit** Available on all grades for all body types.



**Removable console storage can** Available on all grades for all body types.



**Door handle protection film** Protect your door handle paint against scratches caused by rings or other jewellery worn by you and your passengers.

Available on all grades for all body types.

## SPECIFICATIONS – HATCHBACK

ENVIRONMENTAL PERFORMANCE	Hybrid 1.8 Petrol Hybrid (122 hp) Automatic	Hybrid 2.0 Petrol Hybrid (184 hp) Automatic
Fuel economy – combined (mpg) WLTP	55.3-62.7	50.45-57.65
Fuel grade – recommended	95 or more (octane)	95 or more (octane)
Fuel tank capacity (l)	43	43
Combined CO <sub>2</sub> (g/km) WLTP	102–115	111–127
Euro class	Euro 6 AP	Euro 6 AP
Carbon monoxide, CO (mg/km)	104.8	188.20
Hydrocarbons, THC (mg/km)	12.4	22.30
Hydrocarbons, NMHC (mg/km)	9.3	19.20
Nitrogen Oxides, NOx (mg/km)	3.0	4.0
Sound level drive by (dB(A))	67	67

Quoted mpg and CO<sub>2</sub>: Figures are provided for comparability purposes; only compare fuel consumption and CO<sub>2</sub> figures with other cars tested to the same technical procedures. These figures may not reflect real-life driving results.

All vehicles are certified according to the World Harmonised Light Vehicle Test Procedure (WLTP). CO<sub>2</sub> figures (and hence car tax and recommended 'on the road' prices) may differ from information printed before 1 April 2020, due to a change in the official method of calculation. This date may change, please visit www.vehicle-certification-agency.gov.uk/fcb/wltp.asp for the latest information.

Please contact your local Toyota Centre for further information.

	Hybrid	Hybrid
ENGINE	1.8 Petrol Hybrid (122 hp) Automatic	2.0 Petrol Hybrid (184 hp) Automatic
Engine code	2ZR-FXE	M20A-FXS
Number of cylinders	4 cylinders, in line	4 cylinders, in line
Valve mechanism	DOHC 16-valve with VVT-i	DOHC 16-valve with VVT-i
Fuel injection system	D-4D Direct fuel injection	SFI Electronic fuel injection
Displacement (cc)	1798	1987
Bore x stroke (mm x mm)	80.5 x 88.3	80.5 x 97.62
Compression ratio	13.0:1	14.0:1
Maximum output (kW@rpm)	90/5200	135/5200

ENGINE	Hybrid 1.8 Petrol Hybrid (122 hp) Automatic	Hybrid 2.0 Petrol Hybrid (184 hp) Automatic
Maximum output (DIN hp)	122	184
Maximum torque (Nm@rpm)	142/3600	190/4400
Total hybrid system output (kW)	90	135
Total hybrid system output (DIN hp)	122	184

	Hybrid	Hybrid		Hybrid	Hybrid
ELECTRIC FRONT MOTOR	1.8 Petrol Hybrid (122 hp) Automatic	2.0 Petrol Hybrid (184 hp) Automatic	HYBRID VEHICLE BATTERY	1.8 Petrol Hybrid (122 hp) Automatic	2.0 Petrol Hybrid (184 hp) Automatic
Туре	Permanent magne	et synchronous motor	Туре	Lithium-ion	Nickel-metal hydride
Maximum output (kW)	53	80	Number of modules	56	180
Maximum torque (Nm)	163	202	Capacity Ah (hr)	3.6	6.5

	Hybrid	Hybrid	
TRANSMISSION	1.8 Petrol Hybrid (122 hp) Automatic	2.0 Petrol Hybrid (184 hp) Automatic	
Transmission type	Automatic	Automatic	

#### PERFORMANCE

Maximum speed (mph)	112	112
Acceleration 0–62 (mph) (sec)	10.9	7.9
Drag coefficient	0.32	0.32

### WEIGHTS & TOWING CAPACITY

Gross vehicle weight – total (kg)	1820	1910
Kerb weight (kg)	1295–1400	1340–1510
Towing capacity with brakes (kg)	750	750
Towing capacity without brakes (kg)	450	450

### SPECIFICATIONS – HATCHBACK

	Hybrid	Hybrid
	1.8 Petrol Hybrid (122 hp)	2.0 Petrol Hybrid (184 hp)
SUSPENSION	Automatic	Automatic
Front	MacPherson strut	MacPherson strut
Rear	Double wishbone	Double wishbone

#### BRAKES

Front	Ventilated disc	Ventilated disc
Rear	Solid disc	Solid disc

INTERIOR DIMENSIONS & LOAD VOLUME	5-Door
Number of seats	5
5-seat mode (laden to parcel shelf) (l)	313/361
2-seat mode (laden to roof) (l)	1004/1052
Interior length (mm)	1795
Interior width (mm)	1510
Interior height (mm)	1155
Boot, max width (mm)	1395

STEERING	5-Door
Turning radius tyre (m)	5.1–5.3
Turning radius body (m)	5.5–5.7

EXTERIOR DIMENSIONS	5-Door
Exterior length (mm)	4370
Exterior width (mm)	1790
Exterior height (mm)	1460
Front tread (mm)	1530
Rear tread (mm)	1530
Overhang front (mm)	935
Overhang rear (mm)	795
Wheelbase (mm)	2640
	5 Deer

OFF ROAD	5-Door
Min. running ground clearance (mm)	135

ALLOY WHEELS	lcon	Icon Tech	Design	GR SPORT	Excel
16" alloy wheels	•	•	-	_	_
17" machined-face alloy wheels	-	-	•	-	-
18" machined-face alloy wheels	-	-	_	•	•
Tyre repair kit	•	•	•	•	•
Spare wheel	0	0	•*	0	-

\* Design 2.0 with optional Panoramic roof has spare wheel as standard.



## EQUIPMENT – HATCHBACK

EXTERIOR STYLING	lcon	Icon Tech	Design	GR SPORT	Excel
Piano black surround on lower front grille with dark chrome mesh effect	_	_	_	•	_
Black metallic surround on lower front grille	•	•	•	_	-
Satin chrome surround on lower front grille	_	_	_	_	•
Rear bumper with chrome plated inserts	•*	•*	•*	_	•*
Rear bumper with satin chrome plated insert	-	-	_	•	-
Body-coloured rear spoiler	•	•	•	•	•
Body-coloured door mirrors	•	•	•	0	•
Black door mirrors	-	-	_	•	0 <sup>§</sup>
Black window frames	•	•	•	0 <sup>§</sup>	O <sup>§</sup>
Chrome window frames	-	-	•	•	•
Privacy glass on rear window	-	-	•	•	•

EXTERIOR COMFORT	lcon	Icon Tech	Design	GR SPORT	Excel
Follow-me-home headlights	•	•	•	•	•
Automatic headlights	•	•	•	•	•
Automatic wipers	-	_	•	•	•
Power-adjustable, heated door mirrors	•	•	•	•	•
Auto-folding door mirrors	-	_	•	•	•
Smart Entry	-	•	•	•	•

INTERIOR STYLING	lcon	Icon Tech	Design	GR SPORT	Excel
Soft-touch texture on upper dashboard	•	•	•	•	•
Stitching on upper dashboard	-	_	_	_	•
Chrome trims on dashboard	•	•	•	•	•
Light blue ambient lighting on front doors, open tray and front cup holders	_	_	•	_	•
3-spoke leather steering wheel	•	•	•	•	•
Leather gear shift with satin chrome on gear shift console	•	•	•	•	•

INTERIOR STYLING	lcon	Icon Tech	Design	GR SPORT	Excel
Fabric armrests	•	•	_	•	_
Leather style armrests	-	-	•	-	•
Satin chrome interior door handles	•	•	•	•	•
Rear armrest with cup holders (2)	•	•	•	•	•
Power window switches with satin chrome inserts	•	•	•	•	•

INTERIOR COMFORT	Icon	Icon Tech	Design	GR SPORT	Excel
Push-button start	•	•	•	•	•
Electronic parking brake	•	•	•	•	•
Manual telescopic & tilting steering wheel	•	•	•	•	•
Electric Power Steering (EPS)	•	•	•	•	•
Paddle shifts	•*	•*	•*	•*	•*
Manual day/night rear-view mirror	•	•	-	-	_
Auto-dimming rear-view mirror	-	_	•	•	•
Dual-zone automatic air conditioning with ECO mode switch	•	•	•	•	•
Pollen air filter	•	•	•	•	•
Sliding armrest on centre console box	•	•	•	•	•
Heated driver & front passenger seats	•	•	•	•	•
Black fabric with synthetic leather	-	_	•	-	_
Black fabric with partial leather sports seats	-	_	-	•	_
Black leather sport seats with red accents	-	_	-	-	•
Manually height-adjustable driver and front passenger seats	•	•	•	•	•
Power-adjustable lumbar support on driver seat	•	•	•	•	•
60:40 split folding rear seats	•	•	•	•	•
Auto up & down function with anti-jam on all power windows	•	•	•	•	•
UV-filter on all windows	•	•	•	•	•

\* Standard on 2.0. <sup>§</sup> Available with optional Bi-tone roof.

• = Standard 0 = Optional - = Not available

## EQUIPMENT – HATCHBACK

INTERIOR COMFORT	lcon	Icon Tech	Design	GR SPORT	Excel
Rear windscreen wiper	•	•	•	•	•
Time-adjustable intermittent front wiper	•	•	•	•	•
Rear window defogger	•	•	•	•	•
Light & mirror on driver and passenger sun visor	•	•	•	•	•
Driver & front passenger personal lights	•	•	•	•	•
Centre room light	•	•	•	•	•
Boot light	•	•	•	•	•
Illuminated entry system	•	•	•	•	•
7" colour multi-information display	•	•	•	•	•
Front 12V power outlet	•	•	•	•	•
Audio, multimedia & telephone switches on steering wheel	•	•	•	•	•
Voice recognition switch on steering wheel	•	•	•	•	•
Dynamic Radar Cruise Control (with RSA) switches on steering wheel	•	•	•	•	•
Lane Departure Alert (LDA) switch on steering wheel	•	•	•	•	•
Adjustable Speed Limiter (ASL) switch on steering wheel	•	•	•	•	•
Front and rear overhead assist grips	•	•	•	•	•

STORAGE	lcon	Icon Tech	Design	GR SPORT	Excel
Slow-opening glovebox with light	•	•	•	•	•
Front door pockets	•	•	•	•	•
Front & rear cup and bottle holders	•	•	•	•	•
Rear passenger coat hooks (2)	•	•	•	•	•
Passenger-only seatback pocket	•	•	•	-	-
Driver & passenger seatback pockets	_	-	-	•	•
Parcel shelf	•	•	•	•	•
Shopping bag hooks in luggage compartment	•	•	•	•	•

MULTIMEDIA	lcon	Icon Tech	Design	GR SPORT	Excel
Toyota Smart Connect+ with 8" display	•	-	-	_	_
Toyota Smart Connect+ with 8" HD display & Navigation	-	•	•	•	•
Smartphone integration including Apple CarPlay and Android Auto^{{\strut}}	•	•	•	•	•
USB connectors	•	•	•	•	•
USB charging port in centre storage box	-	-	-	-	•
Bluetooth® connectivity	•	•	•	•	•
Digital Audio Broadcasting (DAB)	•	•	•	•	•
6 speakers	•	•	•	•	•
MyT Connected Services	•	•	•	•	•
Over the air updates	_	-	•	•	•

SAFETY	lcon	Icon Tech	Design	GR SPORT	Excel
Toyota Safety Sense 2 inc: Automatic High Beam, Dynamic Radar Cruise Control with (RSA), Pre-Collision System with Pedestrian and Cyclist Detection, Lane Departure Alert with Steering Control & Driver Assist					
Alert, Lane Trace Assist*, Road Sign Assist	•	•	•	•	•
eCall emergency call system	•	•	•	•	•
Adjustable Speed Limiter (ASL) with memory	•	•	•	•	•
Emergency Brake-light Signal (EBS)	•	•	•	•	•
Anti-lock Braking System (ABS) with Electronic Brake force Distribution (EBD)	•	•	•	•	•
Vehicle Stability Control (VSC)	•	•	•	•	•
Hill-start Assist Control (HAC) & Downhill Assist Control (DAC)	•	•	•	•	•
Tyre Pressure Warning System (TPWS)	•	•	•	•	•
LED High-mounted stop light	•	•	•	•	•
LED Rear combination lights	•	•	•	•	•
LED Multi-reflector headlights with manual headlight levelling	•	•	•	•	-

## EQUIPMENT – HATCHBACK

SAFETY	lcon	lcon Tech	Design	GR SPORT	Excel
LED Dual-beam projector headlights with manual headlight levelling	-	-	_	-	•
LED Daytime running lights	•	•	•	•	•
LED Front fog lights	•	•	•	•	•
Turning signal integrated in door mirrors	•	•	•	•	•
Front and rear parking sensors with Simple Intelligent Parking Assist (SIPA)	_	•	•	•	•
Reversing camera	•	•	•	•	•
Alarm with immobiliser	•	•	•	•	•
Supplemental Restraint System (SRS) – 7 airbags	•	•	•	•	•
Front passenger airbag on/off switch	•	•	•	•	•
Front and rear seat belt reminder	•	•	•	•	•
Adjustable driver and front passenger seat belt extender to top anchor point	•	•	•	•	•
Pre-tensioners and force limiters	•	•	•	•	•
ISOFIX fitting points on rear outer seats	•	•	•	•	•
3 adjustable rear headrests	•	•	•	•	•

PACKS	lcon	Icon Tech	Design	GR SPORT	Excel
Toyota Skyview® Panoramic roof with power opening	-	-	0	_	O*
JBL® Premium Sound System with 8 Speakers including an 8-channel, 800-watt amplifier, 2x tweeters, 2x wide-dispersion speakers, 2x full range speakers and 2x subwoofers	_	_	_	_	⊖ <sup>§</sup>
Essential Protection Pack: Boot liner, mudflaps and rear bumper plate (plastic)	0	0	0	00	0
Essential Protection Pack: Boot liner, rubber floormats and rear bumper plate (plastic)	-	_	_	0	_
Protection+ Pack: Boot liner, mudflaps, rear bumper plate (plastic), rubber floormats and scuff plates	0	0	0	_	0
Rear Parking Pack: Rear parking sensors only	0	-	_	_	_
Parking Pack: Front and rear parking sensors	0	•	•	•	•

\* Not available with Bi-tone paint option. § O

§ Optional on 2.0. • Mudfla

<sup>o</sup> Mudflaps not included for hatchback.

Protection Packs not available for GR Sport Touring Sport.

## SPECIFICATIONS – TOURING SPORTS

ENVIRONMENTAL PERFORMANCE	Hybrid 1.8 Petrol Hybrid (122 hp) Automatic	Hybrid 2.0 Petrol Hybrid (184 hp) Automatic
Fuel economy – combined (mpg) WLTP	55.3-62.7	50.4-56.4
Fuel grade – recommended	95 or more (octane)	95 or more (octane)
Fuel tank capacity (l)	43	43
Combined CO <sub>2</sub> (g/km) WLTP	103–115	112–127
Euro class	Euro 6 AP	Euro 6 AP
Carbon monoxide, CO (mg/km)	104.8	188.2
Hydrocarbons, THC (mg/km)	12.4	22.3
Hydrocarbons, NMHC (mg/km)	9.3	19.2
Nitrogen Oxides, NOx (mg/km)	3.0	4.0
Sound level drive by (dB(A))	67	67

Quoted mpg and CO<sub>2</sub>: Figures are provided for comparability purposes; only compare fuel consumption and CO<sub>2</sub> figures with other cars tested to the same technical procedures. These figures may not reflect real-life driving results.

All vehicles are certified according to the World Harmonised Light Vehicle Test Procedure (WLTP). CO<sub>2</sub> figures (and hence car tax and recommended 'on the road' prices) may differ from information printed before 1 April 2020, due to a change in the official method of calculation. This date may change, please visit www.vehicle-certification-agency.gov.uk/fcb/wltp.asp for the latest information.

Please contact your local Toyota Centre for further information.

	Hybrid	Hybrid
ENGINE	1.8 Petrol Hybrid (122 hp) Automatic	2.0 Petrol Hybrid (184 hp) Automatic
Engine code	2ZR-FXE	M20A-FXS
Number of cylinders	4 cylinders, in line	4 cylinders, in line
Valve mechanism	DOHC 16-valve with VVT-i	DOHC 16-valve with VVT-i
Fuel injection system	D-4D Direct fuel injection	SFI Electronic fuel injection
Displacement (cc)	1798	1987
Bore x stroke (mm x mm)	80.5 x 88.3	80.5 x 97.62
Compression ratio	13.0:1	14.0:1
Maximum output (kW@rpm)	90/5200	135/5200

ENGINE	Hybrid 1.8 Petrol Hybrid (122 hp) Automatic	Hybrid 2.0 Petrol Hybrid (184 hp) Automatic
Maximum output (DIN hp)	98	152
Maximum torque (Nm@rpm)	142/3600	190/4400
Total hybrid system output (kW)	90/5200	132/5200
Total hybrid system output (DIN hp)	122	184

	Hybrid	Hybrid		Hybrid	Hybrid
ELECTRIC FRONT MOTOR	1.8 Petrol Hybrid (122 hp) Automatic	2.0 Petrol Hybrid (184 hp) Automatic	HYBRID VEHICLE BATTERY	1.8 Petrol Hybrid (122 hp) Automatic	2.0 Petrol Hybrid (184 hp) Automatic
Туре	Permanent magne	et synchronous motor	Туре	Lithium-ion	Nickel-metal hydride
Maximum output (kW)	53	80	Number of modules	56	180
Maximum torque (Nm)	163	202	Capacity Ah (hr)	3.6	6.5

	Hybrid	Hybrid
TRANSMISSION	1.8 Petrol Hybrid (122 hp) Automatic	2.0 Petrol Hybrid (184 hp) Automatic
Transmission type	Automatic	Automatic

### PERFORMANCE

Maximum speed (mph)	112	112
Acceleration 0-62 (mph) (sec)	11.1	8.1
Drag coefficient	0.31	0.31-0.33

### WEIGHTS & TOWING CAPACITY

Gross vehicle weight – total (kg)	1835	1955
Kerb weight (kg)	1295–1510	1340–1560
Towing capacity with brakes (kg)	750	750
Towing capacity without brakes (kg)	450	450

## SPECIFICATIONS - TOURING SPORTS

5.5-5.7

	Hybrid	Hybrid
SUSPENSION	1.8 Petrol Hybrid (122 hp) Automatic	2.0 Petrol Hybrid (184 hp) Automatic
Front	MacPherson strut	MacPherson strut
Rear	Double wishbone	Double wishbone

#### BRAKES

Turning radius body (m)

Front	Ventilated disc	Ventilated disc
Rear	Solid disc	Solid disc

INTERIOR DIMENSIONS & LOAD VOLUME	5-Door
Number of seats	5
5-seat mode (laden to parcel shelf) (l)	581/596
2-seat mode (laden to roof) (l)	1591/1606
Interior length (mm)	1855
Interior width (mm)	1510
Interior height (mm)	1155 /1175 TREK only
Boot capacity, max width (mm)	1430
STEERING	5-Door
Turning radius tyre (m)	5.2-5.4

EXTERIOR DIMENSIONS	5-Door
Exterior length (mm)	4650/4670 TREK only
Exterior width (mm)	1790/1805 TREK only
Exterior height (mm)	1435 /1455 TREK only
Front tread (mm)	1530
Rear tread (mm)	1530
Overhang front (mm)	935
Overhang rear (mm)	1015
Wheelbase (mm)	2700
	5-Door

OFF ROAD	5-D00r
Min. running ground clearance (mm)	135/155 TREK only

ENGINE	lcon	Icon Tech	Design	GR SPORT	TREK Special Edition	Excel
1.8 Petrol Hybrid (122 hp) Automatic	•	•	•	•	-	•
2.0 Petrol Hybrid (184 hp) Automatic	•	•	•	•	•	•
WHEELS	lcon	Icon Tech	Design	GR SPORT	TREK Special Edition	Excel
16" alloy wheels	•	•	-	-	-	-
17" machined-face alloy wheels	-	-	•	•*	•	•*
18" machined-face alloy wheels	-	-	-	•	-	•
Space-saver spare wheel	•	•	●§	-	-	-
Tyre repair kit	_	_	O§	•	•	•

\* 1.8 Touring Sport comes with 17" alloy wheels.

<sup>§</sup> Design 1.8 is available with Tyre repair kit only.



## EQUIPMENT – TOURING SPORTS

EXTERIOR STYLING	lcon	Icon Tech	Design	GR SPORT	TREK Special Edition	Excel
Aluminium roof rails	•	•	•	•	•	•
Dark chrome aluminium roof rails	-	_	_	•	-	-
Piano black surround on lower front grille with dark chrome mesh effect	_	_	_	•	_	_
Black surround on lower front grille	•	•	•	_	•	_
Satin chrome surround on lower front grille	-	_	-	_	-	•
Body-coloured rear spoiler	•	•	•	•	•	•
Body-coloured door mirrors	•	•	•	-	•	•
Gloss black door mirrors	-	_	-	•	-	_
Privacy glass on rear window	-	_	•	•	•	•

EXTERIOR COMFORT	lcon	Icon Tech	Design	GR SPORT	TREK Special Edition	Excel
Follow-me-home headlights	•	•	•	•	•	•
Automatic headlights	•	•	•	•	•	•
Automatic wipers	-	-	•	•	•	•
Power-adjustable, heated door mirrors	•	•	•	•	•	•
Auto-folding door mirrors	_	_	•	•	•	•
Smart Entry	_	•	•	•	•	•
Power back door with kick sensor	-	-	-	-	•	•

INTERIOR STYLING	lcon	Icon Tech	Design	GR SPORT	TREK Special Edition	Excel
Soft-touch texture on upper dashboard	•	•	•	•	•	•
Stitching on upper dashboard	-	-	-	-	-	•
Chrome trims on dashboard	•	•	•	•	•	•
Stitching on lower dashboard	•	•	•	•	•	•
Light blue ambient lighting on front & rear doors, open tray and front cup holders	_	_	•	_	_	•

INTERIOR STYLING	lcon	Icon Tech	Design	GR SPORT	TREK Special Edition	Excel
3-spoke leather steering wheel	•	•	•	•	•	•
Satin chrome interior door handles	•	•	•	•	•	•
Leather gear shift with satin chrome on gear shift console	•	•	•	•	•	•
Fabric armrests	•	•	•	•	•	-
Leather-style armrests	_	-	•	-	•	•
Rear armrest with cup holders (2)	•	•	•	•	•	•
Chrome door scuff plates	_	-	_	_	_	•
GR SPORT scuff plates	_	-	_	•	_	-
TREK scuff plates	_	-	_	_	•	-
Power window switches with satin chrome inserts	•	•	•	•	•	•

INTERIOR COMFORT	lcon	Icon Tech	Design	GR SPORT	TREK Special Edition	Excel
Push-button start	•	•	•	•	•	•
Electronic parking brake	•	•	•	•	•	•
Manual tilting and telescopic steering wheel	•	•	•	•	•	•
Electric Power Steering (EPS)	•	•	•	•	•	•
Paddle shifts	•*	•*	•*	•*	•*	•*
Manual day/night rear-view mirror	•	•	_	-	-	_
Auto-dimming rear view-mirror	_	_	•	•	•	•
Dual-zone automatic air conditioning with ECO mode switch	•	•	•	•	•	•
Pollen air filter	•	•	•	•	•	•
Rear passenger air vents	•	•	•	•	•	•
Sliding armrest on centre console box	•	•	•	•	•	•
UV-filter on all windows	•	•	•	•	•	•
Heated driver & front passenger seats	•	•	•	•	•	•

\* Standard on 2.0.

## EQUIPMENT – TOURING SPORTS

INTERIOR COMFORT	lcon	Icon Tech	Design	GR SPORT	TREK Special Edition	Excel
Manually height-adjustable driver and front passenger seats	•	•	•	•	•	•
Power-adjustable lumbar support on driver seat	•	•	•	•	•	•
60:40 split folding rear seats	•	•	•	•	•	•
Remote-controlled Toyota Easy Flat system	•	•	•	•	•	•
Auto up & down with anti-jam function on all power windows	•	•	•	•	•	•
Noise reduction layer on windscreen	•	•	•	•	•	•
Rear window defogger	•	•	•	•	•	•
Time adjustable intermittent front wiper	•	•	•	•	•	•
Driver & front passenger personal lights	•	•	•	•	•	•
Rear passenger personal lights	•	•	•	•	•	•
Boot light	•	•	•	•	•	_
LED Boot light	_	_	-	_	-	•
7" colour multi-information display	•	•	•	•	•	•
Illuminated entry system	•	•	•	•	•	•
Light & mirror on driver and passenger sun visor	•	•	•	•	•	•
Front 12V and boot power outlets	•	•	•	•	•	•
Audio, multimedia & telephone switches on steering wheel	•	•	•	•	•	•
Voice recognition switch on steering wheel	•	•	•	•	•	•
Dynamic Radar Cruise Control (with RSA) switch on steering wheel	•	•	•	•	•	•
Lane Departure Alert (LDA) switch on steering wheel	•	•	•	•	•	•
Adjustable Speed Limiter (ASL) switch on steering wheel	•	•	•	•	•	•
Front and rear overhead assist grips	•	•	•	•	•	•

STORAGE	lcon	Icon Tech	Design	GR SPORT	TREK Special Edition	Excel
Slow-opening glovebox with light	•	•	•	•	•	•
Front & rear door pockets	•	•	•	•	•	•
Front & rear cup and bottle holders	•	•	•	•	•	•
Rear passenger coat hooks (2)	•	•	•	•	•	•
Passenger-only seatback pocket	•	•	•	_	•	-
Driver & passenger seatback pockets	-	_	-	•	-	•
Retractable tonneau cover with luggage partition net	•	•	•	•	•	•
Underfloor storage for tonneau cover	•	•	•	•	•	•
Dual-level deckboard	•	•	•	•	•	•
Side storage in boot	•*	•*	•*	•*	•*	•*
Boot underfloor storage	•	•	•	•	•	•
Shopping bag hooks in luggage compartment	•	•	•	•	•	•
Luggage utility rail	-	-	-	•	-	•

MULTIMEDIA	lcon	Icon Tech	Design	GR SPORT	TREK Special Edition	Excel
Toyota Smart Connect+ with 8" display	•	-	-	-	-	_
Toyota Smart Connect+ with 8" HD display & Navigation	-	•	•	•	•	•
Smartphone integration including Apple CarPlay and Android Auto $^{ m M}$	•	•	•	•	•	•
USB connectors with charging port in centre storage box	•	•	•	•	•	•
Bluetooth® connectivity	•	•	•	•	•	•
Digital Audio Broadcasting (DAB)	•	•	•	•	•	•
6 speakers	•	•	•	•	•	•
MyT Connected Services	•	•	•	•	•	•
Over the air updates	-	-	•	•	•	•

\* Not available on 2.0.

## EQUIPMENT – TOURING SPORTS

SAFETY	lcon	Icon Tech	Design	GR Sport	TREK Special Edition	Excel
Toyota Safety Sense 2 inc: Automatic High Beam, Dynamic Radar Cruise Control with (RSA), Pre-Collision System with Pedestrian and Cyclist Detection, Lane Departure Alert with Steering Control & Driver Assist Alert, Lane Trace Assist, Road Sign Assist	•	•	•	•	•	•
eCall emergency call system	•	•	•	•	•	•
Adjustable Speed Limiter (ASL) with memory	•	•	•	•	•	•
Emergency Brake-light Signal (EBS)	•	•	•	•	•	•
Anti-lock Braking System (ABS) with Electronic Brake force Distribution (EBD)	•	•	•	•	•	•
Vehicle Stability Control (VSC)	•	•	•	•	•	•
Hill-start Assist Control (HAC) & Downhill Assist Control (DAC)	•	•	•	•	•	•
Tyre Pressure Warning System (TPWS)	•	•	•	•	•	•
LED High-mounted stop light	•	•	•	•	•	•
LED Rear combination lights	•	•	•	•	•	•
LED Multi-reflector headlights with manual headlight levelling	•	•	•	•	•	_
LED Dual-beam projector headlights with manual headlight levelling	-	-	-	-	-	•
LED Daytime running lights	•	•	•	•	•	•
LED Front fog lights	-	-	•	•	•	•
Turning signal integrated in door mirrors	•	•	•	•	•	•
Front and rear parking sensors with Simple Intelligent Parking Assist (SIPA)	_	•	•	•	•	•
Reversing camera	•	•	•	•	•	•
Alarm with immobiliser	•	•	•	•	•	•
Supplemental Restraint System (SRS) – 7 airbags	•	•	•	•	•	•

SAFETY	lcon	lcon Tech	Design	GR Sport	TREK Special Edition	Excel
Front passenger airbag on/off switch	•	•	•	•	•	•
Front & rear seat belt reminders	•	•	•	•	•	•
Adjustable driver and front passenger seat belt extender to top anchor point	•	•	•	•	•	•
Pre-tensioners and force limiters	•	•	•	•	•	•
ISOFIX fitting points on rear outer seats	•	•	•	•	•	•
3 adjustable rear headrests	•	•	•	•	•	•

PACKS	lcon	Icon Tech	Design	GR SPORT	TREK Special Edition	Excel
Toyota Skyview® Panoramic roof with power opening	_	-	0*	_	-	O*
JBL® Premium Sound System with 8 Speakers including an 8-channel, 800-watt amplifier, 2x tweeters, 2x wide-dispersion speakers, 2x full range speakers and 2x subwoofers	_	_	_	_	_	O*
Essential Protection Pack: Boot liner, mudflaps and rear bumper plate (plastic)	0	0	0	_	_	0
Essential Protection Pack: Boot liner, rubber floormats and rear bumper plate (plastic)	_	_	_	0	0	_
Protection Pack: Boot liner, mudflaps, rear bumper plate (plastic), rubber floormats and scuff plates	0	0	0	_	_	0
Rear Parking Pack: Rear parking sensors only	0	-	-	_	-	-
Parking Pack: Front and rear parking sensors	0	•	•	•	•	•

\* Optional on Touring Sports 2.0 only.

## INSPIRING THE WORLD TO MOVE


Over 85 years of innovation have brought us our greatest mission yet: giving the freedom of movement to humankind. That's why Toyota is the Worldwide Official Mobility Partner of the International Olympic Committee and the International Paralympic Committee and proud partner of Team GB and Paralympics GB.

We are committed to making movement better for everyone, whether that be across a country, a city or across a room, because when you are free to move, anything is possible.

# START YOUR



Worldwide Olympic Partner Worldwide Paralympic Partner





## OWNING YOUR NEW COROLLA

### Servicing your Toyota

Toyota Service Pricing means you will be sure to know the cost of your service up front. Expertly trained technicians using only genuine Toyota parts will carry out your service at one of over 200 Authorised Toyota Service Centres. The technicians will advise you on the correct service for your vehicle based on the vehicle's age, mileage and service history.

For more information visit toyota.co.uk/owners/ servicing-and-aftercare/service-mot-maintenance

#### Service Plans

Inflation-proof pricing with a monthly or one-off payment plan means one less thing to worry about. With Toyota Service Plans the price you're quoted is guaranteed for the duration of your plan. The service, parts and labour are all paid for either in monthly instalments or as a one-off payment at the beginning of your plan.

For more information visit toyota.co.uk/owners/ servicing-and-aftercare/service-mot-maintenance

#### **Toyota Price repairs**

We offer transparent prices on a number of repair items for your Toyota giving you peace of mind when it comes to managing costs. Also don't forget we only use genuine Toyota parts, all of which come with at least 12 months' warranty (some even offer unlimited mileage warranties); and your vehicle will always be dealt with by a trained Toyota technician.

For more information visit toyota.co.uk/owners/ servicing-and-aftercare/service-mot-maintenance

### MyT

Whether you're a long-term owner or have recently taken delivery of a new Toyota, there are lots of reasons to join **MyT**. Packed with time-saving and convenient features, **MyT** ensures everything you need to manage your vehicle ownership is in one place. You'll also gain access to **My Rewards** where you can enjoy great offers and discounts from big brands on everything from family days out to pampering as well as everyday deals.

For more information visit toyota.co.uk/mytoyota or download the **MyT** app now available on iTunes and Android.



#### **Toyota Accessories**

Toyota accessories are designed and manufactured with the same care, quality and attention to detail as Toyota vehicles. Tailor-made for your Toyota, they fit perfectly and add a personal touch of style, comfort and practicality. Also, because they've been tested under the most severe conditions, you can have complete confidence in their reliability and durability.

For more information visit toyota.co.uk/owners/ parts-accessories/parts

#### Toyota Roadside Assistance

When you buy a new Toyota you will automatically receive 12 months' Roadside Assistance in the UK and Europe, free of charge. After the first year you can renew this cover at £76 for 12 months or £135 for 24 months by calling 0344 701 6201 or visiting toyota.co.uk/ roadside-assistance/

#### Toyota Relax Up to 10 Years (100,000 mile) Toyota warranty

Every new Toyota is eligible to be covered by up to 10 year warranty through Toyota Relax. This is provided through an initial 3 year warranty that can be extended with regular servicing at a Toyota dealer. 12 month warranty is included with every Toyota Service, up to 100,000 miles or 10 years, whichever comes first, giving you a chance to relax in the knowledge that you and your vehicle are in safe hands. Terms and conditions apply.

For full details, please ask your official Toyota Centre or visit toyota.co.uk/relax

#### **Corrosion Cover**

The 12-year unlimited mileage cover protects against rust perforation affecting sheet metal body panels as a result of a manufacturing fault. This warranty can also be transferred to any future owner throughout the 12-year period.

### **Rust and Paint Cover**

The 3-year unlimited mileage cover protects against defects and surface rust as a result of a manufacturing fault.

### Toyota Business Centre

Our Toyota Business Centre network promise you same-day access to a business manager or dedicated sales executive. With business offers and interactive wholelife cost modelling tools which consider emissions, fuel economy, servicing, insurance and residual value data, our advisers can accurately compare tax costs against any competitor. Whenever servicing is due, we can offer fixed-price servicing, free local vehicle collection and delivery (with wash and vac).

Special offers, fixed-price fleet servicing, specialist fleet insurance, business daily hire, Toyota Fleet Financial Services, extended test drives and a dedicated Business Centre Network are just some of the services business customers can expect from Toyota.

For more information visit toyota.co.uk/ business-customers

#### **Toyota Motor Insurance**

Toyota Motor Insurance is available for Toyota owners at competitive premiums. To obtain details of the benefits included and to arrange a quotation, please contact your local Toyota Centre or call 0800 350 500.

#### Flexible Finance from Toyota Financial Services

All our plans offer easy budgeting and peace of mind, and **AccessToyota** brings these benefits together in one flexible package.

Toyota Financial Services, Great Burgh, Burgh Heath, Epsom, Surrey, KT18 5UZ.

Finance subject to status to over 18s only. Indemnities may be required. Terms and conditions apply.

TFS is authorised and regulated by the Financial Conduct Authority.





### TOYOTA COROLLA A NEW ERA FOR HYBRID

### www.toyota.co.uk

While every effort is made to reproduce accurate information, we reserve the right to change specifications, equipment and availability without prior notice. This brochure cannot be regarded as infallible (some of the vehicles shown may not be to exact UK specification), and as such does not constitute an offer for sale of any particular vehicle or specification. For the latest specification and availability, we ask that you contact your local Toyota Centre. Vehicle body colours may differ slightly from the printed images in this brochure.

Quoted mpg and CO<sub>2</sub>: Figures are provided for comparability purposes; only compare fuel consumption and CO<sub>2</sub> figures with other cars tested to the same technical procedures. These figures may not reflect real-life driving results. Fuel consumption and CO<sub>2</sub> produced varies significantly depending on a number of factors, including the accessories fitted (post-registration), driving style, conditions, speed and vehicle load

All models and grades are certified according to the World Harmonised Light Vehicle Test Procedure (WLTP). All mpg and CO<sub>2</sub> figures quoted are full WLTP figures.

The official CQ<sub>2</sub> figures for wehicles changed as from 6 April 2020, due to a change in the official method of calculation. CQ<sub>2</sub> figures are used in the calculation of Vehicle Excise Duty (car tax) for new cars during their first year of registration. As a result, all CO<sub>2</sub> figures, cartax and 'on the road' prices for new vehicles, which were provided or displayed prior to 6 April 2020, may now have changed for vehicles which were not registered before that date. These dates may change; please visit www.vehicle-certification-agency. gov.uk/iCD/witp.asp for the latest information.

Please contact your local Toyota Centre for further information.

@ToyotaUK

The use of the term 'Toyota Accessories' should not be taken to imply that the products on the accessory pages are actually manufactured by the Toyota Motor Corporation or Toyota (GB) PLC. Toyota (GB) PLC is continually updating and changing specifications of accessories and reserves the right to do so at any time without prior notice.

© 2022 by Toyota Motor Europe NV/SA ('TME'). No part of this publication may in any way be reproduced without the prior written approval of Toyota (GB) PLC



GBNGV-1020B-CL June 2022